SPECIFICATION / APPLICATION INSTALLATION

DESCRIPTION



These thermostats are used for high temperature piping on freeze protection and process maintenance applications in ordinary locations. For MI cable applications that require design voltages less than 120VAC, adjustable between 30 to 100VAC.

ENCLOSURE Molded Fiberglass Polyester

CLASSIFICATIONS NEMA Type 4X IP66

TEMPERATURE RANGE 0 to 538°C (32 to 1000°F)

SENSING PROBE

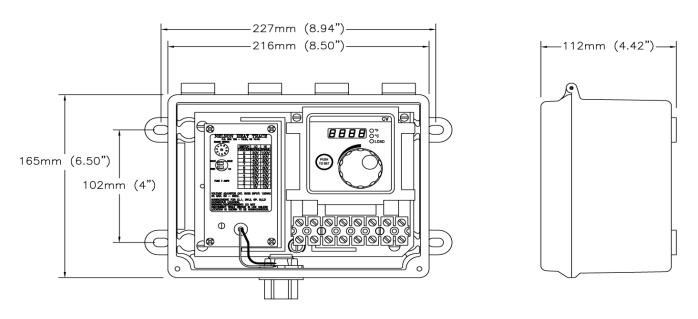
Material Length 3m (10ft.) Incoloy 825 Max. Bulb Temperature 593°C (1100°F)

ELECTRICAL DATA Load Switch: 5 amp resistive @ 480VAC Control Voltage: 120VAC

CALIBRATION ACCURACY ±1% of span

SWITCH TYPE Single Pole Double Throw

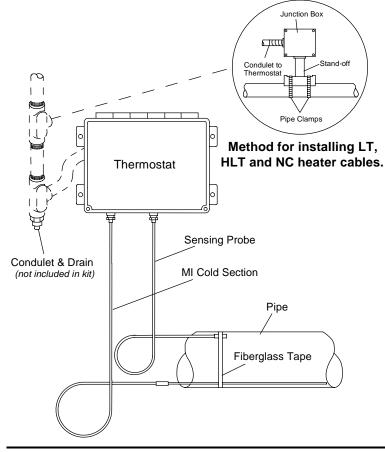
OUTLINE



Approvals:

FM - Ordinary Locations CSA - Ordinary Locations

INSTALLATION



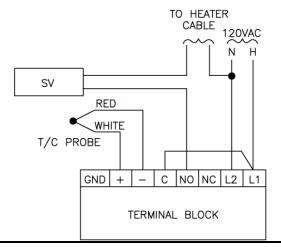
INSTALLATION NOTES:

- Securely mount thermostat enclosure and connect to power wiring.
- Verify thermostat set point is at the desired maintenance temperature.
- Close enclosure cover to prevent damage from inclement weather.
- Insure all fittings associated with the power wiring are installed per applicable codes.
- When conduit type systems are used, low point drains / conduit drains are highly recommended.

ANNUAL MAINTENANCE:

Spray a coat of lubricant and rust preventative such as CRC Stor & Lube on the electrical wire connections.

WIRING DIAGRAM



Nelson Heat Tracing Systems products are supplied with a limited warranty. Complete Terms and Conditions may be found on Nelson's website at <u>www.nelsonheaters.com</u>.